First Dark Matter Search Results from the XENON1T Experiment

```
E. Aprile, J. Aalbers, F. Agostini, M. Alfonsi, F. D. Amaro, M. Anthony, F. Arneodo, P. Barrow, 8
 L. Baudis,<sup>8</sup> B. Bauermeister,<sup>9</sup> M. L. Benabderrahmane,<sup>7</sup> T. Berger,<sup>10</sup> P. A. Breur,<sup>2</sup> A. Brown,<sup>8</sup>
      E. Brown, <sup>10</sup> S. Bruenner, <sup>11</sup> G. Bruno, <sup>3</sup> R. Budnik, <sup>12</sup> L. Bütikofer, <sup>13</sup>, <sup>†</sup> J. Calvén, <sup>9</sup> J. M. R. Cardoso, <sup>6</sup>
M. Cervantes, <sup>14</sup> D. Cichon, <sup>11</sup> D. Coderre, <sup>13</sup> A. P. Colijn, <sup>2</sup> J. Conrad, <sup>9, ‡</sup> J. P. Cussonneau, <sup>15</sup> M. P. Decowski, <sup>2</sup>
  P. de Perio, P. Di Gangi, A. Di Giovanni, S. Diglio, G. Eurin, J. Fei, A. D. Ferella, A. Fieguth, 7
          W. Fulgione, <sup>3, 18</sup> A. Gallo Rosso, <sup>3</sup> M. Galloway, <sup>8</sup> F. Gao, <sup>1</sup> M. Garbini, <sup>4</sup> R. Gardner, <sup>19</sup> C. Geis, <sup>5</sup>
 L. W. Goetzke, L. Grandi, 2 Z. Greene, C. Grignon, C. Hasterok, E. Hogenbirk, J. Howlett, R. Itay, 2
        B. Kaminsky, <sup>13,†</sup> S. Kazama, <sup>8</sup> G. Kessler, <sup>8</sup> A. Kish, <sup>8</sup> H. Landsman, <sup>12</sup> R. F. Lang, <sup>14</sup> D. Lellouch, <sup>12</sup>
L. Levinson, <sup>12</sup> Q. Lin, <sup>1</sup> S. Lindemann, <sup>11,13</sup> M. Lindner, <sup>11</sup> F. Lombardi, <sup>16</sup> J. A. M. Lopes, <sup>6,§</sup> A. Manfredini, <sup>12</sup>
 I. Maris, <sup>7</sup> T. Marrodán Undagoitia, <sup>11</sup> J. Masbou, <sup>15</sup> F. V. Massoli, <sup>4</sup> D. Masson, <sup>14</sup> D. Mayani, <sup>8</sup> M. Messina, <sup>1</sup>
 K. Micheneau, <sup>15</sup> A. Molinario, <sup>3</sup> K. Morå, <sup>9</sup> M. Murra, <sup>17</sup> J. Naganoma, <sup>20</sup> K. Ni, <sup>16</sup> U. Oberlack, <sup>5</sup> P. Pakarha, <sup>8</sup>
           B. Pelssers, R. Persiani, F. Piastra, J. Pienaar, V. Pizzella, M.-C. Piro, G. Plante, ,
    N. Priel, <sup>12</sup> L. Rauch, <sup>11</sup> S. Reichard, <sup>8,14</sup> C. Reuter, <sup>14</sup> B. Riedel, <sup>19</sup> A. Rizzo, <sup>1</sup> S. Rosendahl, <sup>17</sup> N. Rupp, <sup>11</sup>
         R. Saldanha, <sup>19</sup> J. M. F. dos Santos, <sup>6</sup> G. Sartorelli, <sup>4</sup> M. Scheibelhut, <sup>5</sup> S. Schindler, <sup>5</sup> J. Schreiner, <sup>11</sup>
        M. Schumann, <sup>13</sup> L. Scotto Lavina, <sup>21</sup> M. Selvi, <sup>4</sup> P. Shagin, <sup>20</sup> E. Shockley, <sup>19</sup> M. Silva, <sup>6</sup> H. Simgen, <sup>11</sup>
M. v. Sivers, <sup>13</sup>, <sup>†</sup> A. Stein, <sup>22</sup> S. Thapa, <sup>19</sup> D. Thers, <sup>15</sup> A. Tiseni, <sup>2</sup> G. Trinchero, <sup>18</sup> C. Tunnell, <sup>19</sup>, ** M. Vargas, <sup>17</sup>
   N. Upole, <sup>19</sup> H. Wang, <sup>22</sup> Z. Wang, <sup>3</sup> Y. Wei, <sup>8</sup> C. Weinheimer, <sup>17</sup> J. Wulf, <sup>8</sup> J. Ye, <sup>16</sup> Y. Zhang, <sup>1</sup> and T. Zhu<sup>1</sup>
                                                                 (XENON Collaboration), ††
```

¹Physics Department, Columbia University, New York, NY 10027, USA ²Nikhef and the University of Amsterdam, Science Park, 1098XG Amsterdam, Netherlands ³INFN-Laboratori Nazionali del Gran Sasso and Gran Sasso Science Institute, 67100 L'Aquila, Italy ⁴Department of Physics and Astrophysics, University of Bologna and INFN-Bologna, 40126 Bologna, Italy ⁵Institut für Physik & Exzellenzcluster PRISMA, Johannes Gutenberg-Universität Mainz, 55099 Mainz, Germany ⁶LIBPhys, Department of Physics, University of Coimbra, 3004-516 Coimbra, Portugal New York University Abu Dhabi, Abu Dhabi, United Arab Emirates ⁸Physik-Institut, University of Zurich, 8057 Zurich, Switzerland ⁹Oskar Klein Centre, Department of Physics, Stockholm University, AlbaNova, Stockholm SE-10691, Sweden ¹⁰Department of Physics, Applied Physics and Astronomy, Rensselaer Polytechnic Institute, Troy, NY 12180, USA ¹ Max-Planck-Institut für Kernphysik, 69117 Heidelberg, Germany ¹²Department of Particle Physics and Astrophysics, Weizmann Institute of Science, Rehovot 7610001, Israel ³Physikalisches Institut, Universität Freiburg, 79104 Freiburg, Germany ¹⁴Department of Physics and Astronomy, Purdue University, West Lafayette, IN 47907, USA ¹⁵SUBATECH, IMT Atlantique, CNRS/IN2P3, Université de Nantes, Nantes 44307, France ¹⁶Department of Physics, University of California, San Diego, CA 92093, USA ¹⁷Institut für Kernphysik. Westfälische Wilhelms-Universität Münster, 48149 Münster, Germany ⁸INFN-Torino and Osservatorio Astrofisico di Torino, 10125 Torino, Italy ¹⁹Department of Physics & Kavli Institute for Cosmological Physics, University of Chicago, Chicago, IL 60637, USA ²⁰Department of Physics and Astronomy, Rice University, Houston, TX 77005, USA ²¹LPNHE, Université Pierre et Marie Curie, Université Paris Diderot, CNRS/IN2P3, Paris 75252, France ²²Physics & Astronomy Department, University of California, Los Angeles, CA 90095, USA (Dated: November 27, 2017)

We report the first dark matter search results from XENON1T, a $\sim\!2000\text{-kg-target-mass}$ dual-phase (liquid-gas) xenon time projection chamber in operation at the Laboratori Nazionali del Gran Sasso in Italy and the first ton-scale detector of this kind. The blinded search used 34.2 live days of data acquired between November 2016 and January 2017. Inside the (1042±12) kg fiducial mass and in the [5, 40] keVnr energy range of interest for WIMP dark matter searches, the electronic recoil background was $(1.93\pm0.25)\times10^{-4}$ events/(kg \times day \times keVee), the lowest ever achieved in such a dark matter detector. A profile likelihood analysis shows that the data is consistent with the background-only hypothesis. We derive the most stringent exclusion limits on the spin-independent WIMP-nucleon interaction cross section for WIMP masses above 10 GeV/c², with a minimum of 7.7×10^{-47} cm² for 35-GeV/c² WIMPs at 90% confidence level.

PACS numbers: 95.35.+d, 14.80.Ly, 29.40.-n, 95.55.Vj Keywords: Dark Matter, Direct Detection, Xenon Modern cosmology precisely describes observational data from the galactic to cosmological scale with the Λ cold dark matter model [1, 2]. This model requires a nonrelativistic nonbaryonic component of the Universe called dark matter, with an energy density of $\Omega_c h^2 = 0.1197 \pm 0.0022$ as measured by Planck [3]. Theories beyond the Standard Model of particle physics (e.g., supersymmetry [4]) often attribute this energy density to weakly interacting massive particles (WIMPs) that may be detectable by underground detectors [5, 6].

The XENON1T experiment is designed primarily for detecting nuclear recoils (NRs) from WIMP-nucleus scattering, continuing the XENON program [7, 8] that employs dual-phase (liquid-gas) xenon time projection chambers (TPCs) [8, 9]. With a total mass of $\sim 3200 \text{ kg}$ of ultra-pure liquid xenon – more than two orders of magnitude larger than the initial detector of the XENON project [7] – XENON1T is the first detector of such scale realized to date. It is located at the Laboratori Nazionali del Gran Sasso (LNGS) in Italy, at an average depth of 3600 m water equivalent. The approximately 97-cm long by 96-cm wide cylindrical TPC encloses (2004 \pm 5) kg of liquid xenon (LXe), while another ~ 1200 kg provides additional shielding. The TPC is mounted at the center of a 9.6-m diameter, 10-m tall water tank to shield it from ambient radioactivity. An adjacent service building houses the xenon storage, cryogenics plant, data acquisition, and slow control system. The water tank is mounted with 84 photomultiplier tubes (PMTs) as part of a Cherenkov muon veto [10]. The TPC is instrumented with 248 3" Hamamatsu R11410-21 PMTs arranged in two arrays above and below the LXe target [11, 12]. Interactions in the target produce scintillation photons (S1) and ionization electrons. The electrons drift in a (116.7 ± 7.5) V/cm electric field towards the liquid-gas interface at the top of the TPC. They are extracted into the gas by an electric field $E_{\rm gas} > 10 \text{ kV/cm}$ where, via electroluminescence, they produce a proportional scintillation signal (S2). This charge-to-light amplification allows for the detection of single electrons [13, 14]. The ratio of the S2 to S1 signals is determined by both the ratio of ionization to excitation in the initial interaction and subsequent partial recombination of the ionization, with lower S2/S1 for NR signals than electronic recoils (ERs) from γ and β radiation.

Here we report on 34.2 live days of blinded dark matter search data from the first science run of the experiment. The run started on November 22, 2016, and ended on January 18, 2017, when an earthquake temporarily interrupted detector operations. The detector's temperature, pressure, and liquid level remained stable at (177.08 ± 0.04) K, (1.934 ± 0.001) bar, and (2.5 ± 0.2) mm respectively, where the liquid level was measured above the grounded electrode separating the drift and extraction field regions. While the PMT high voltage remained stable during the run, 27 PMTs were turned

off for the dark matter search and 8 were masked in the analysis due to low single-photoelectron (PE) detection efficiency. The PMT response was calibrated periodically using pulsed LED data [15]. The xenon was continuously purified in the gas phase through hot metal getters, leading to an increase in the electron lifetime from 350 to 500 μ s, with an average of 452 μ s; 673 μ s is the drift time over the length of the TPC. Using cryogenic distillation [16], the ^{nat}Kr concentration in the LXe was reduced while the TPC was in operation, from (2.60 ± 0.05) ppt [mol/mol] at the beginning of the science run to (0.36 \pm 0.06) ppt one month after the end of the science run, as measured by rare-gas mass spectrometry [17] on samples extracted from the detector. The ²¹⁴Pb event rate was $(0.8-1.9)\times 10^{-4}$ events/(kg × day × keV_{ee}) in the lowenergy range of interest for WIMP searches, where the bounds are set using in-situ α -spectroscopy on ²¹⁸Po and 214 Po. The 222 Rn concentration was reduced by $\sim 20\%$ relative to the equilibrium value using the krypton distillation column in inverse mode [18].

The data acquisition (DAQ) system continuously recorded individual PMT signals. The efficiency for recording single-PE pulses was 92% on average during the science run, and stable to within 2%. A software trigger analyzed the PMT pulses in real-time, allowing for continuous monitoring of the PMTs. The trigger detected S2s larger than 200 PE with 99% efficiency, and saved 1 ms before and after these to ensure small S1s were captured. An analog-sum waveform was separately digitized together with a signal recording when any of the digitizers were inhibited. The average DAQ live time was 92% during the science run.

Physical signals are reconstructed from raw data by finding photon hits in each PMT channel, then clustering and classifying groups of hits as S1 or S2 using the PAX software. For S1s, we require that hits from three or more PMTs occur within 50 ns. To tune the signal reconstruction algorithms and compute their efficiency for detecting NRs – shown in blue in Fig. 1 – we used a Monte Carlo code that reproduces the shapes of S1s and S2s as determined by the interaction physics, light propagation, and detector-electronics chain. This was validated against ^{83m}Kr and ²²⁰Rn calibration data.

The interaction position is reconstructed from the toparray PMT hit pattern of the S2 (for the transverse position) and the time difference between S1 and S2 (for depth). The S2 transverse position is given by maximizing a likelihood based on an optical simulation of the photons produced in the S2 amplification region. The simulation-derived transverse resolution is \sim 2 cm at our S2 analysis threshold of 200 PE (uncorrected). The interaction position is corrected for drift field nonuniformities derived from a finite element simulation, which is validated using $^{83\rm m}{\rm Kr}$ calibration data. We correct S2s for electron losses during drift, and both S1s and S2s for spatial variations of up to 30% and 15%, respectively,

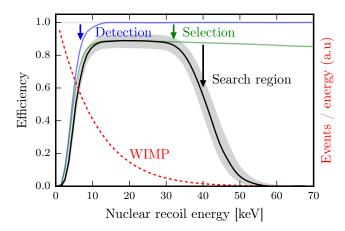


FIG. 1: NR detection efficiency in the fiducial mass at successive analysis stages as a function of recoil energy. At low energy, the detection efficiency (blue) dominates. At 20 keV, the efficiency is 89% primarily due to event selection losses (green). At high energies, the effect of restricting our data to the search region described in the text (black) is dominant. The black line is our final NR efficiency, with uncertainties shown in gray. The NR energy spectrum shape of a 50-GeV/c^2 WIMP (in a.u.) is shown in red for reference.

inferred from 83m Kr calibration data. These spatial variations are mostly due to geometric light collection effects. The resulting corrected quantities are called cS1 and cS2. As the bottom PMT array has a more homogeneous response to S2 light than the top, this analysis uses cS2_b, a quantity similar to cS2 based on the S2 signal seen only by the bottom PMTs.

To calibrate XENON1T, we acquired 3.0 days of data with ²²⁰Rn injected into the LXe (for low-energy ERs), 3.3 days with 83mKr injected into the LXe (for the spatial response) and 16.3 days with an external ²⁴¹AmBe source (for low-energy NRs). The data from the ²²⁰Rn [19] and ²⁴¹AmBe calibrations is shown in Fig. 2 (a) and (b), respectively. Following the method described in [20] with a W-value of 13.7 eV, we extracted the photon gain $g_1 = (0.144 \pm 0.007)$ PE per photon and electron gain $g_2 = (11.5 \pm 0.8)$ PE (in the bottom array, 2.86 times lower than if both arrays are used) per electron in the fiducial mass by fitting the anti-correlation of cS2_b and cS1 for signals with known energy from ^{83m}Kr (41.5 keV), ⁶⁰Co from detector materials (1.173 and 1.332 MeV), and from decays of metastable ^{131m}Xe (164 keV) and ^{129m}Xe (236 keV) produced during the ²⁴¹AmBe calibration. The cS1 and cS2_b yields are stable in time within 0.77% and 1.2% respectively, as determined by 83 mKr calibrations.

WIMPs are expected to induce low-energy single-scatter NRs. Events that are not single scatters in the LXe are removed by several event-selection cuts: (i) a single S2 above 200 PE must be present and any other S2s must be compatible with single electrons from pho-

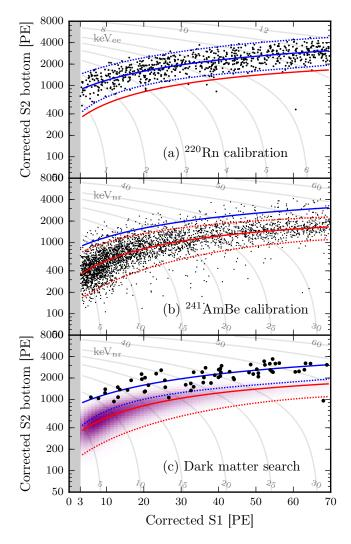


FIG. 2: Observed data in cS2_b vs. cS1 for (a) $^{220}\rm{Rn}$ ER calibration, (b) $^{241}\rm{AmBe}$ NR calibration, and (c) the 34.2-day dark matter search. Lines indicate the median (solid) and $\pm 2\sigma$ (dotted) quantiles of simulated event distributions (with the simulation fitted to calibration data). Red lines show NR (fitted to $^{241}\rm{AmBe}$) and blue ER (fitted to $^{220}\rm{Rn}$). In (c), the purple distribution indicates the signal model of a $50\,\rm{GeV/c^2}$ WIMP. Thin gray lines and labels indicate contours of constant combined energy scale in keV for ER (a) and NR (b, c). Data below cS1 = 3 PE (gray region) is not in our analysis region of interest and shown only for completeness.

to ionization of impurities or delayed extraction; (ii) an event must not closely follow a high-energy event (e.g., within 8 ms after a 3×10^5 PE S2), which can cause long tails of single electrons; (iii) the S2 signal's duration must be consistent with the depth of the interaction as inferred from the drift time; (iv) the S1 and S2 hit patterns must be consistent with the reconstructed position at which these signals were produced; (v) no more than 300 PE of uncorrelated single electrons and PMT dark counts must appear in the region before the S2. Single scatter NR events within the [5, 40] keVnr energy range

TABLE I: Expected number of events for each background component in the fiducial mass; in the full cS1 \in [3, 70] PE, cS2_b \in [50, 8000] PE search region and in a reference region between the NR median and -2σ quantile in cS2_b. Uncertainties <0.005 events are omitted. The ER rate is unconstrained in the likelihood; for illustration, we list the best-fit values to the data in parentheses.

	Full	Reference
Electronic recoils (ER)	(62 ± 8)	$(0.26^{+0.11}_{-0.07})$
Radiogenic neutrons (n)	0.05 ± 0.01	0.02
CNNS (ν)	0.02	0.01
Accidental coincidences (acc)	0.22 ± 0.01	0.06
Wall leakage $(wall)$	0.5 ± 0.3	0.01
Anomalous $(anom)$	$0.10^{+0.10}_{-0.07}$	0.01 ± 0.01
Total background	63 ± 8	$0.36^{+0.11}_{-0.07}$
$50 \text{ GeV/c}^2, 10^{-46} \text{cm}^2 \text{ WIMP}$	1.66 ± 0.01	0.82 ± 0.06

pass these selections with >82% probability, as determined using simulated events or control samples derived from calibration, and shown in green in Fig. 1.

The dark matter search uses a cylindrical (1042±12) kg fiducial mass, which was defined before unblinding using the reconstructed spatial distribution of ERs in the dark matter search data and the energy distribution of ERs from 220 Rn. We restrict the search to cS1 \in [3, 70] PE and cS2_b \in [50, 8000] PE, which causes little additional loss of WIMP signals, as shown in black in Fig. 1.

Table I lists the six sources of background we consider inside the fiducial mass and inside the search region. For illustration, we also list the expected rate in a reference region between the NR median and -2σ quantile in cS2_b (i.e., between the red lines in Fig. 2c), for which Fig. 3 shows the background model projected onto cS1. This reference region would contain about half of the WIMP candidate events, while excluding 99.6% of the ER background. The WIMP search likelihood analysis uses the full search region. Below we describe each background component in more detail: all event rates are understood to be inside the fiducial mass and the full search region.

First, our background model includes ERs, primarily from β decays of ⁸⁵Kr and the intrinsic ²²²Rn-progeny ²¹⁴Pb, which cause a flat energy spectrum in the energy range of interest [9]. The ER background model is based on a simulation of the detector response. We use a model similar to [21] to convert the energy deposition from ERs into scintillation photons and ionization electrons, which we fit to ²²⁰Rn calibration data in (cS1, cS2_b) space (Fig. 2a).

The best-fit photon yield and recombination fluctuations are comparable to those of [21]. The model accounts for uncertainties of g_1 , g_2 , spatial variations of the S1 and S2 light-collection efficiencies, the electron-extraction efficiency, reconstruction and event-selection

efficiency, and time dependence of the electron lifetime. The rate of ERs is not constrained in the likelihood analysis, even though we have independent concentration measurements for $^{214}{\rm Pb}$ and $^{85}{\rm Kr}$, since the most stringent constraint comes from the search data itself.

Second and third, our background model includes two sources of NRs: radiogenic neutrons contribute (0.05 ± 0.01) events, and coherent neutrino-nucleus scattering (CNNS) ~ 0.02 events. Cosmogenically produced neutrons are estimated to contribute $\mathcal{O}(10^{-3})$ events even without muon-veto tagging. The NR background model is built from a detector response simulation that shares the same detector parameters and associated systematic uncertainties as the ER background model above. The main difference is the energy-conversion model, where we use the model and parametrization from NEST [22]. We obtain the XENON1T response to NRs by fitting the ²⁴¹AmBe calibration data (Fig. 2b) with the light and charge yields from [22] as priors. Our NR response model is therefore constrained by the global fit of external data. It is also used to predict the WIMP signal models in (cS1, cS2_b) space. The S1 detection efficiency, which is responsible for our low-energy threshold, is consistent with its prior (0.7σ) .

Fourth, accidental coincidences of uncorrelated S1s and S2s are expected to contribute (0.22 ± 0.01) background events. We estimated their rate and $(cS1, cS2_b)$ distribution using isolated S1 and S2 signals, which are observed to be at (0.78 ± 0.01) Hz and (3.23 ± 0.03) mHz, respectively, before applying S2-selections. The effect of our event selection on the accidental coincidence rate is included, similar to [23]. Isolated S1s may arise from interactions in regions of the detector with poor charge collection, such as below the cathode, suppressing an associated cS2 signal. Isolated S2s might arise from photoionization at the electrodes, regions with poor light collection, or from delayed extraction [24]. Most accidental events are expected at low cS1 and at lower cS2_b than typical NRs.

Fifth, inward-reconstructed events from near the TPC's PTFE wall are expected to contribute (0.5 ± 0.3) events, with the rate and $(cS1,\,cS2_b)$ spectrum extrapolated from events outside the fiducial mass. Most of these events would appear at unusually low $cS2_b$ due to charge losses near the wall. The inward reconstruction is due to limited position reconstruction resolution, especially limited for small S2s, near the 5 (out of 36) top PMTs in the outermost ring that are unavailable in this analysis.

Sixth and last, we add a small uniform background in the $(cS1, \log cS2_b)$ space for ER events with an anomalous $cS2_b$. Such anomalous leakage beyond accidental coincidences has been observed in XENON100 [23], and one such event is seen in the 220 Rn calibration data (Fig. 2a). If these were not 220 Rn-induced events, their rate would scale with exposure and we would see numerous such events in the WIMP search data. We do not observe

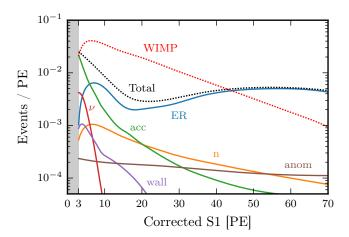


FIG. 3: Background model in the fiducial mass in a reference region between the NR median and -2σ quantile in cS2_b, projected onto cS1. Solid lines show that the expected number of events from individual components listed in Table I; the labels match the abbreviations shown in the table. The dotted black line *Total* shows the total background model, the dotted red line *WIMP* shows an $m = 50 \text{ GeV/c}^2$, $\sigma = 10^{-46} \text{cm}^2$ WIMP signal for comparison.

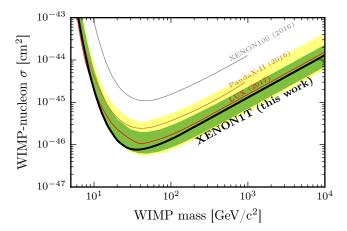


FIG. 4: The spin-independent WIMP-nucleon cross section limits as a function of WIMP mass at 90% confidence level (black) for this run of XENON1T. In green and yellow are the 1- and 2σ sensitivity bands. Results from LUX [27] (red), PandaX-II [28] (brown), and XENON100 [23] (gray) are shown for reference.

this, and therefore assume their rate is proportional to the ER rate, at $0.10^{+0.10}_{-0.07}$ events based on the outliers observed in the 220 Rn calibration data. The physical origin of these events is under investigation.

The WIMP search data in a predefined signal box was blinded (99% of ERs were accessible) until the event selection and the fiducial mass boundaries were finalized. We performed a staged unblinding, starting with an exposure of 4 live days distributed evenly throughout the search period. No changes to either the event selection or background types were made at any stage.

A total of 63 events in the 34.2-day dark matter search data pass the selection criteria and are within the $cS1 \in [3,70]$ PE, $cS2_b \in [50,8000]$ PE search region used in the likelihood analysis (Fig. 2c). None are within 10 ms of a muon veto trigger. The data is compatible with the ER energy spectrum in [9] and implies an ER rate of $(1.93 \pm 0.25) \times 10^{-4}$ events/(kg × day × keV_{ee}), compatible with our prediction of $(2.3 \pm 0.2) \times 10^{-4}$ events/ $(kg \times day \times keV_{ee})$ [9] updated with the lower Kr concentration measured in the current science run. This is the lowest ER background ever achieved in such a dark matter experiment. A single event far from the bulk distribution was observed at cS1 = 68.0 PE in the initial 4-day unblinding stage. This appears to be a bona fide event, though its location in (cS1, cS2_b) (see Fig. 2c) is extreme for all WIMP signal models and background models other than anomalous leakage and accidental coincidence. One event at cS1 = 26.7 PE is at the -2.4σ ER quantile.

For the statistical interpretation of the results, we use an extended unbinned profile likelihood test statistic in (cS1, cS2b). We propagate the uncertainties on the most significant shape parameters (two for NR, two for ER) inferred from the posteriors of the calibration fits to the likelihood. The uncertainties on the rate of each background component mentioned above are also included. The likelihood ratio distribution is approximated by its asymptotic distribution [25]; preliminary toy Monte Carlo checks show the effect on the exclusion significance of this conventional approximation is well within the result's statistical and systematic uncertainties. To account for mismodeling of the ER background, we also calculated the limit using the procedure in [26], which yields a similar result.

The data is consistent with the background-only hypothesis. Fig. 4 shows the 90% confidence level upper limit on the spin-independent WIMP-nucleon cross section, power constrained at the -1σ level of the sensitivity band [29]. The final limit is within 10% of the unconstrained limit for all WIMP masses. For the WIMP energy spectrum we assume a standard isothermal WIMP halo with $v_0 = 220 \text{ km/s}$, $\rho_{DM} = 0.3 \text{ GeV/cm}^3$, $v_{esc} =$ 544 km/s, and the Helm form factor for the nuclear cross section [30]. No light and charge emission is assumed for WIMPs below 1 keV recoil energy. For all WIMP masses, the background-only hypothesis provides the best fit, with none of the nuisance parameters representing the uncertainties discussed above deviating appreciably from their nominal values. Our results improve upon the previously strongest spin-independent WIMP limit for masses above $10\,\mathrm{GeV/c^2}$. Our strongest exclusion limit is for 35-GeV/ c^2 WIMPs, at 7.7×10^{-47} cm².

These first results demonstrate that XENON1T has the lowest low-energy background level ever achieved by a dark matter experiment. The sensitivity of XENON1T is the best to date above 20 GeV/c^2 , up to twice the

LUX sensitivity above $100~{\rm GeV/c^2}$, and continues to improve with more data. The experiment resumed operation shortly after the January 18, 2017 earthquake and continues to record data.

We gratefully acknowledge support from the National Science Foundation, Swiss National Science Foundation, German Ministry for Education and Research, Max Planck Gesellschaft, Deutsche Forschungsgemeinschaft, Netherlands Organisation for Scientific Research (NWO), NLeSC, Weizmann Institute of Science, I-CORE, Pazy-Vatat, Initial Training Network Invisibles (Marie Curie Actions, PITNGA-2011-289442), Fundacao para a Ciencia e a Tecnologia, Region des Pays de la Loire, Knut and Alice Wallenberg Foundation, Kavli Foundation, and Istituto Nazionale di Fisica Nucleare. Data processing is performed using infrastructures from the Open Science Grid and European Grid Initiative. We are grateful to Laboratori Nazionali del Gran Sasso for hosting and supporting the XENON project.

- * jaalbers@nikhef.nl
- [†] Also at Albert Einstein Center for Fundamental Physics, University of Bern, Bern, Switzerland
- [‡] Wallenberg Academy Fellow
- § Also at Coimbra Engineering Institute, Coimbra, Portugal
- guillaume.plante@astro.columbia.edu
- ** tunnell@uchicago.edu
- †† xenon@lngs.infn.it
- S. Dodelson, "Modern Cosmology," Amsterdam, Netherlands: Academic Pr. (2003).
- [2] E. W. Kolb and M. S. Turner, "The Early Universe," Front. Phys. 69, 1 (1990).
- [3] P.A.R. Ade et al. (Planck Collaboration), Astron. Astrophys. 594, A13 (2016) [arXiv:1502.01589].
- [4] G. Jungman, M. Kamionkowski, and K. Griest, Phys. Rep. 267, 195 (1996).
- [5] M. W. Goodman and E. Witten, Phys. Rev. D 31, 3059 (1985).
- [6] T. Marrodán Undagoitia and L. Rauch, J. Phys. G 43, no. 1, 013001 2016) [arXiv:1509.08767].

- [7] E. Aprile et al. (XENON Collaboration), Astropart. Phys. 34, 679 (2011) [arXiv:1001.2834].
- [8] E. Aprile et al. (XENON100 Collaboration), Astropart. Phys. 35, 573 (2012) [arXiv:1107.2155].
- [9] E. Aprile et al. (XENON Collaboration), JCAP 1604, no. 04, 027 (2016) [arXiv:1512.07501].
- [10] E. Aprile et al. [XENON1T Collaboration], JINST 9, 11006 (2014) [arXiv:1406.2374].
- [11] E. Aprile et al. (XENON Collaboration), Eur. Phys. J. C 75, no. 11, 546 (2015) [arXiv:1503.07698].
- [12] P. Barrow et al. JINST 12, no. 01, P01024 (2017) [arXiv:1609.01654].
- [13] B. Edwards et al. (ZEPLIN-II Collaboration), Astropart. Phys. 30, 54 (2008) [arXiv:0708.0768].
- [14] E. Aprile et al. (XENON100 Collaboration), J. Phys. G 41, 035201 (2014) [arXiv:1311.1088].
- [15] R. Saldanha, et al. (2016) [arXiv:1602.03150].
- [16] E. Aprile et al. (XENON Collaboration), Eur. Phys. J. C 77, 275 (2017) [arXiv:1612.04284].
- [17] S. Lindemann, H. Simgen, Eur. Phys. J. C 74, 2746 (2014) [arXiv:1308.4806].
- [18] E. Aprile et al. (XENON Collaboration), (2017) [arXiv:1702.06942].
- [19] E. Aprile et al. (XENON Collaboration), Phys. Rev. D 95, 72008 (2017) [arXiv:1611.03585].
- [20] C.E. Dahl, Ph.D Thesis, Princeton University (2009).
- [21] D. S. Akerib *et al.* (LUX Collaboration), Phys. Rev. D 93, no. 7, 72009 (2016) [arXiv:1512.03133].
- [22] B. Lenardo et al., IEEE Transactions on Nuclear Science 62, no. 06, 3387 (2015) [arXiv:1412.4417].
- [23] E. Aprile et al. (XENON Collaboration), Phys. Rev. D 94, 122001 (2016) [arXiv:1609.06154].
- [24] P. Sorensen. (2017) [arXiv:1702.04805].
- [25] G. Cowan, K. Cranmer, E. Gross and O. Vitells, Eur. Phys. J. C 71, 1554 (2011) Erratum: [Eur. Phys. J. C 73, 2501 (2013)] [arXiv:1007.1727].
- [26] N. Priel, L. Rauch, H. Landsman, A. Manfredini, and R. Budnik, J. Cosmol. Astropart. Phys. 5 13 (2017) [arXiv:1610.02643].
- [27] D. S. Akerib et al. (LUX Collaboration), Phys. Rev. Lett. 118, no. 2, 021303 (2017) [arXiv:1608.07648].
- [28] A. Tan et al. [PandaX-II Collaboration], Phys. Rev. Lett. 117, no. 12, 121303 (2016) [arXiv:1607.07400].
- [29] G. Cowan, K. Cranmer, E. Gross and O. Vitells, (2011) [arXiv:1105.3166].
- [30] J. Lewin and P. Smith, Astropart. Phys. 6 87 (1996).